

### **NDCS Quarterly Population Summary October - December 2022**

Good Life. Great Mission.

#### DEPT OF CORRECTIONAL SERVICES

### **Population and Demographics**

Average Age 38.29 Years

Design	% Design
apacity	Capacity
460	127.43%
90	196.93%
275	106.85%
76	98.12%
818	160.79%
396	194.75%
884	230.11%
960	109.71%
100	190.21%
4,059	137.6%
	apacity 460 90 275 76 818 396 884 960 100

\*ADP totals are rounded to the nearest integer

Platte	1	
Scotts Bluff	1	
Total	45	
ADP by Gender		
Gender	# Inmates	
Female	386	
Male	5,243	
Total	5,629	

**County Jail ADP** 

**ADP** 

4

0

30

9

County

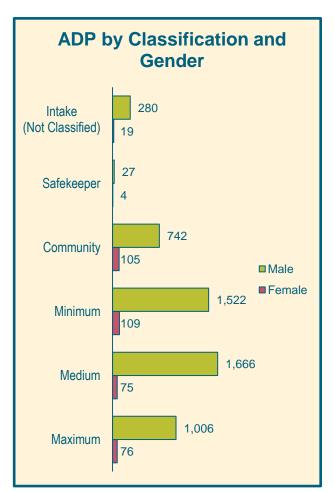
Buffalo

Dawson

Lincoln

Phelps

ADP by Race/Ethnicity				
Race/Ethnicity	Percentage of the Population			
White	49.48%			
Black	28.33%			
Hispanic/Latino	15.42%			
American/Alaskan Native	4.84%			
Asian	0.76%			
Hawaiian/Pacific Islander	0.09%			
Other	1.06%			
Data unavailable	0.03%			



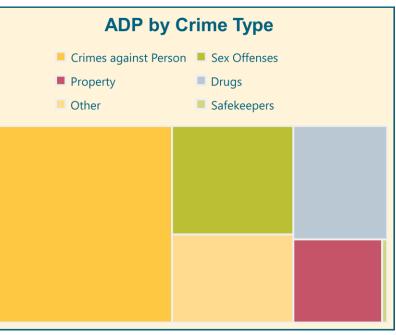
NEBRASKA

#### NDCS Quarterly Population Summary October - December 2022

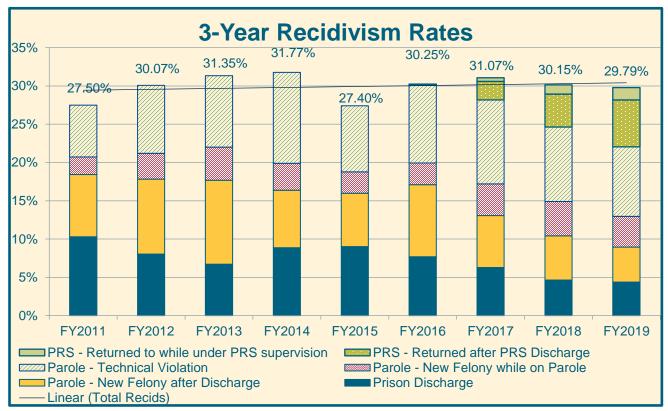
Good Life. Great Mission.

### **Population and Demographics (cont.)**

ADP by Mos	st Serious	Offense
Category	ADP	%
Homicide	585	10.39%
Sex Offenses	1120	19.90%
Assault	1350	23.98%
Robbery	313	5.56%
Weapons	681	12.10%
Restraint	16	0.28%
Arson	22	0.39%
Drugs	720	12.79%
Burglary	159	2.83%
Theft	220	3.91%
Motor Vehicle	243	4.31%
Fraud	35	0.61%
Morals	19	0.33%
Other	116	2.06%
Safekeepers	31	0.54%
Total	5,629	100%



\*MSO totals are rounded to the nearest integer



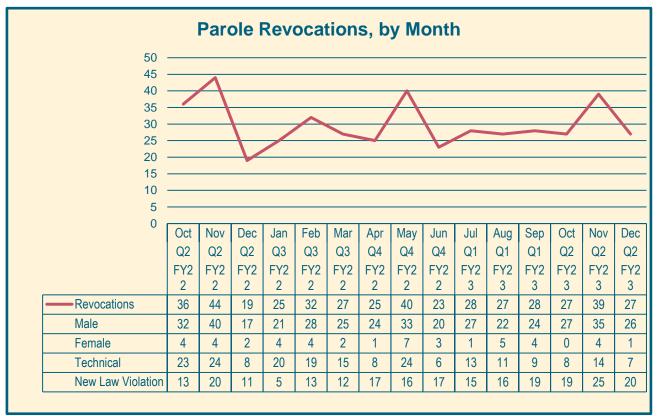
"Recidivism" is defined as a return to NDCS custody as the result of a parole revocation or an admission on a new sentence within three years of a person's release from prison.

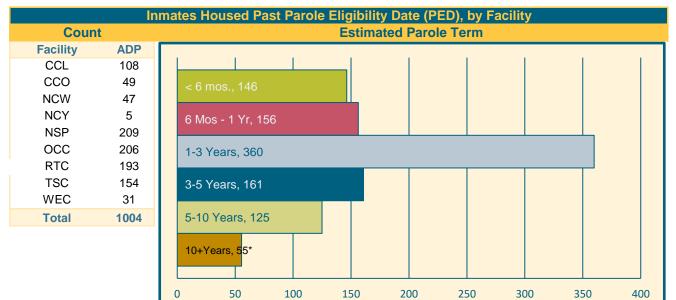


### NDCS Quarterly Population Summary October - December 2022

DEPT OF CORRECTIONAL SERVICES

### **Reentry and Discharge**





\*includes life sentences

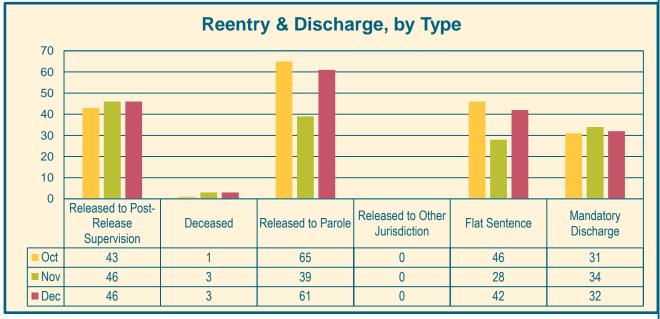
"Parole Eligibility Date" (PED) is the date at which it is possible to release a person into the community under parole supervision. "Estimated Parole Term" refers to the length of time people who are housed past their PED could be expected to spend in the community under supervision if released immediately.



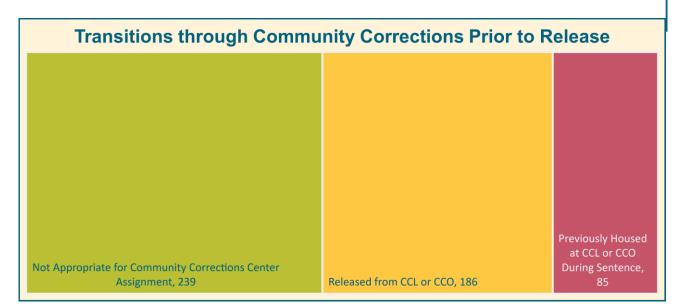
#### NDCS Quarterly Population Summary October - December 2022

Good Life. Great Mission.

# Reentry and Discharge (cont.)



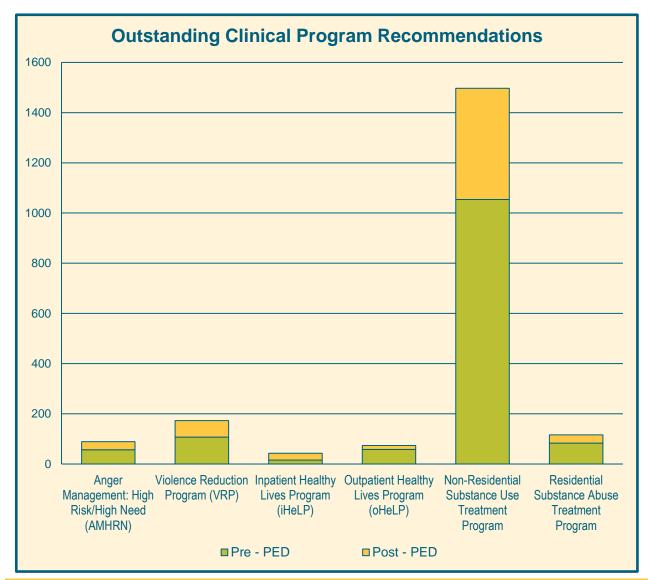
"Post-Release Supervision" occurs after a person discharges from NDCS custody and is a term of community supervision under the Office of Probation Administration. "Flat Sentence" refers to people with the same minimum and maximum sentence lengths, which does not allow for a period of parole during their term of incarceration. "Released to Parole" are individuals released to the supervision of the Division of Parole Supervision (includes individuals paroled to a detainer). "Mandatory Discharge" indicates people who completed their sentence in an NDCS facility and discharged directly into the community.



The graphic above considers all individuals who paroled or discharged during the quarter and identifies whether they were able to transition through Community Corrections Center - Omaha or Community Corrections Center - Lincoln prior to their release.







People Past PED with Outstanding Clinical Program Recommendations Time to Tentative Release Date

Program	<u>≤</u> 6 Months	6 Months to 1 Year	1 to 3 Years	3 to 5 Years	5 to 10 Years	10 or More Years*
AMHRN	5	3	10	8	6	0
VRP	9	10	13	20	9	5
iHeLP	3	6	3	5	5	5
oHeLP	3	3	4	3	2	1
Non-Res.	65	64	143	72	76	23
Res.	4	2	8	4	11	4

\*includes individuals serving life sentences

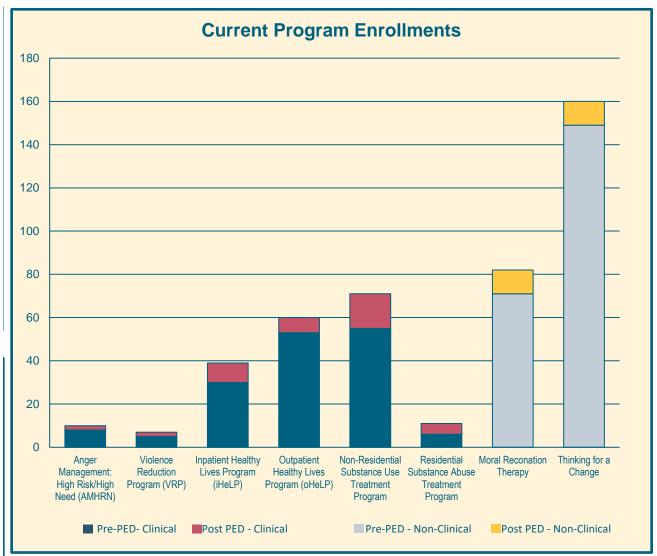


NDCS Quarterly Population Summary October - December 2022

DEPT OF CORRECTIONAL SERVICES

Good Life, Great Mission.

### **Programming Information - Current Enrollments**

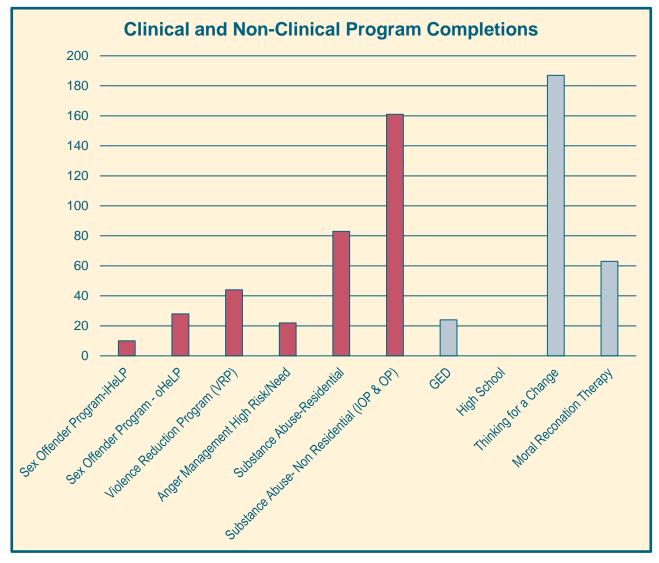


	Pe	ople Past PED C	urrently Enrolle	d in Clinical Pro	ogramming	
	Time to Tentative Release Date					
		6 Months to 1				10 or More
Program	<u>&lt;</u> 6 Months	Year	1 to 3 Years	3 to 5 Years	5 to 10 Years	Years*
AMHRN	0	1	1	0	0	0
VRP	0	0	2	0	0	0
iHeLP	0	0	3	0	4	2
oHeLP	1	0	3	0	3	0
Non-Res.	2	6	7	0	1	0
Res.	2	1	2	0	0	0
design of the second	طأبينا طام ممتعيناهم	life a surface set				

\*includes individuals serving life sentences



## **Programming Information - Program Completions**

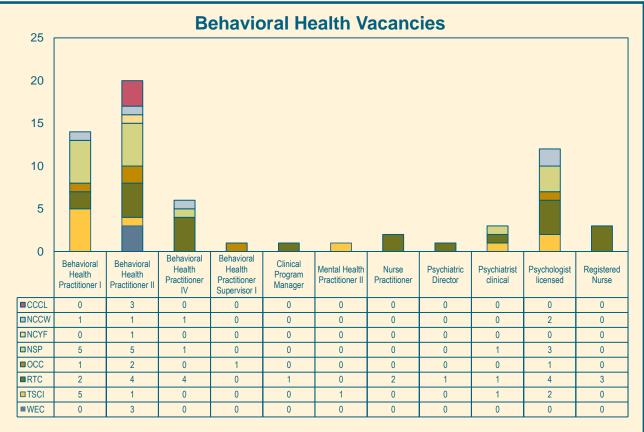




### NDCS Quarterly Population Summary October - December 2022

DEPT OF CORRECTIONAL SERVICES

## Staffing



## Calendar Year-to-Date Turnover (through Dec 31, 2022)

	T/O YTD	Auth FTE	T/O Rate
Total Turnover Rate for Protective Services:	268.00	1,395.50	19.20%
Total Turnover Rate for Nurses:	7.00	72.50	9.66%
Total Turnover Rate for Education:	2.00	24.50	8.16%
Total Turnover Rate for Other:	128.00	1,038.00	12.33%
Total Projected Annual Turnover Rate for Protective Services:			19.20%
Total Projected Annual Turnover Rate for RN's & LPN's:			9.66%
Total Projected Annual Turnover Rate for Education:			8.16%
Total Projected Annual Turnover Rate Other:			
Total Agency Turnover Rate:	405.00	2,530.50	16.00%
Total Projected Agency Turnover Rate:			